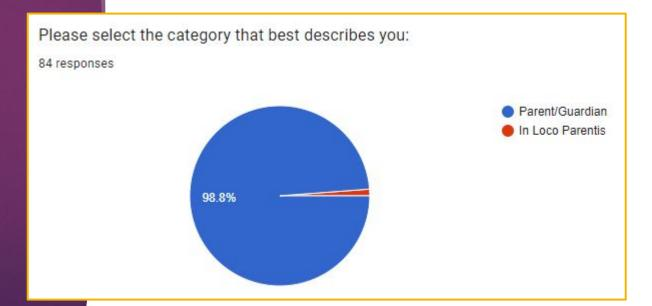
## Berryhill Public Schools

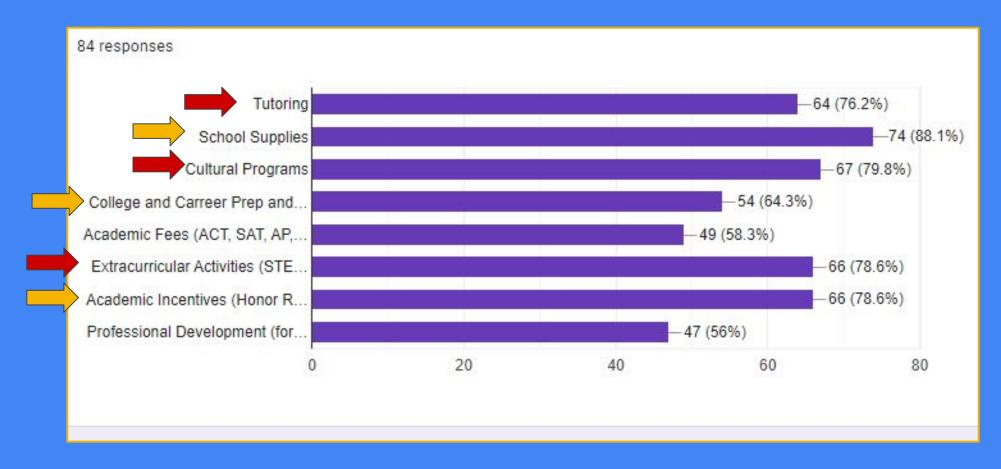
Title VI & JOHNSON O'MALLEY NEEDS ASSESSMENT RESULTS SPRING 2024

#### **JOM Survey Data**

84 total responses collected March 2024

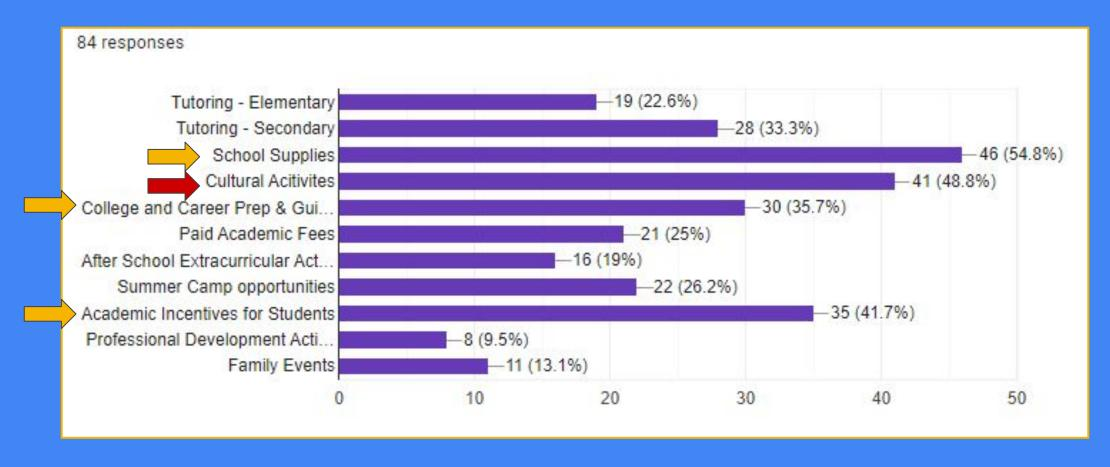


## Please select any and all needs and services you think would benefit the Berryhill Johnson O'Malley Program:



NOTE: Tutoring and Extra Curricular Activites were in the top 5 responses, but are addressed in our Title IV Indian Ed Program budget along with Cultural Programs.

## Please prioritize your students' most important needs by selecting the TOP THREE service goals that would benefit them through the Johson-O'Malley Program:

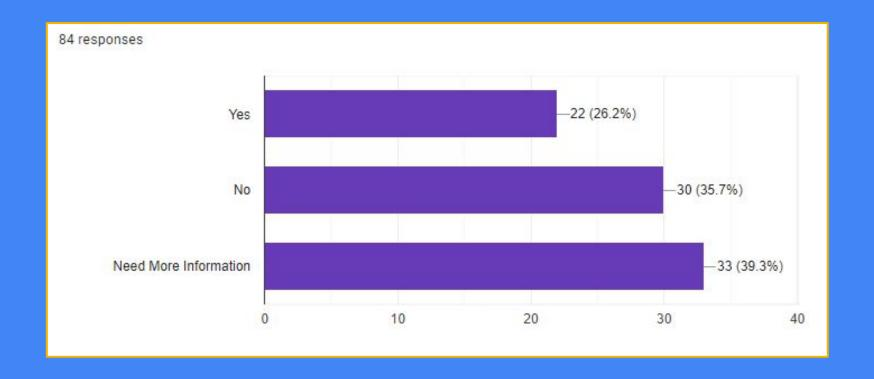


NOTE: Cultural Activities was a top 3 response, but is addressed in our Title IV Indian Ed Program budget.

#### Other Program Suggestions

- I have seen so much success with there being a in school hours Indian Education Study hall more students will use that and helps with grades then they will the before or after school it is a class and they are helped this would benefit the middle and igh school
- Family events for younger groups and teaching them young their culture
- Archery Program
- Having tutoring during school hours as a elective class indian ed study hall for upper grades
- Gardening/home economics/business prep
- after school care
- No suggestions but love the book fair books made available to students! More native books are coming out for kids and might be cool to supply those to our students to further exposure to culture.
- More info to parents such as Indian ed honor society. We did not know that was a thing.

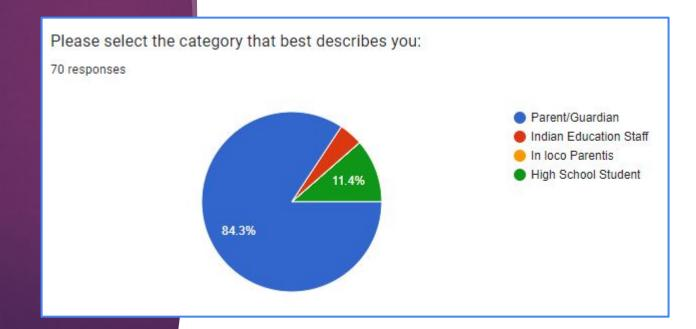
## Would you consider supporting your student and school by becoming a member of the Berryhill Johnson O'Malley Parent Committee?



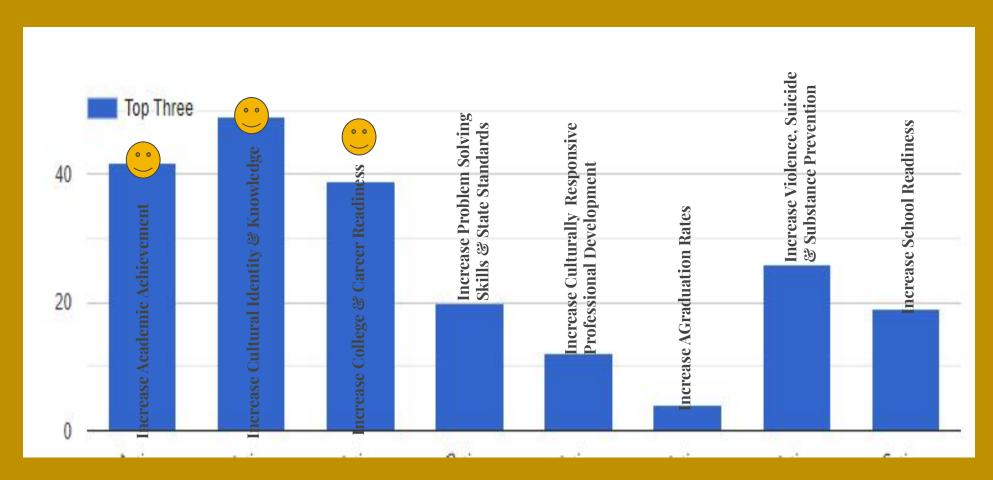
NOTE: The majority who said no, were due to time constraints and other obligations.

#### Title VI Survey Data

70 total responses collected March 2024

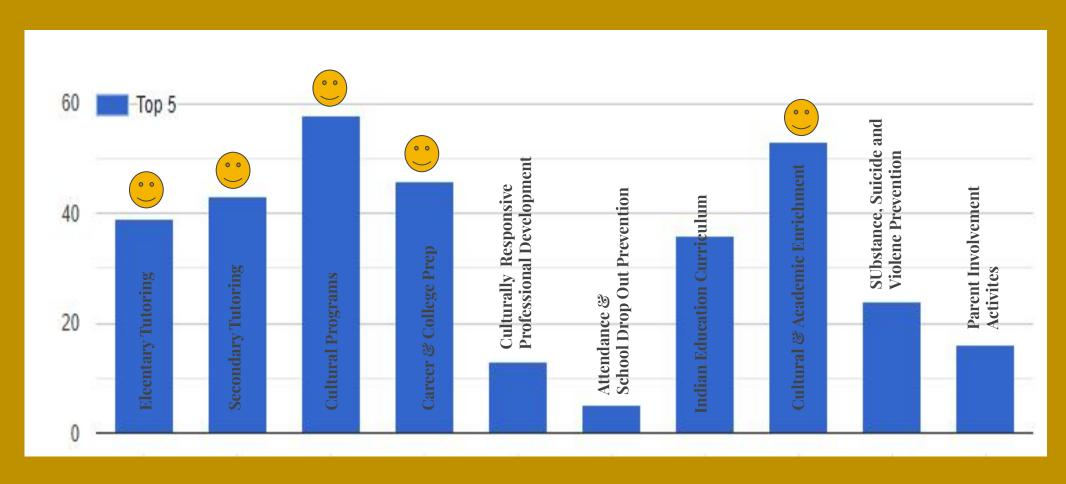


## Please select the top three most important objectives/needs listed below that you think would benefit the Berryhill Indian Education Program:



NOTE: College & Career Readiness is a top three result, but is addressed in our JOM program.

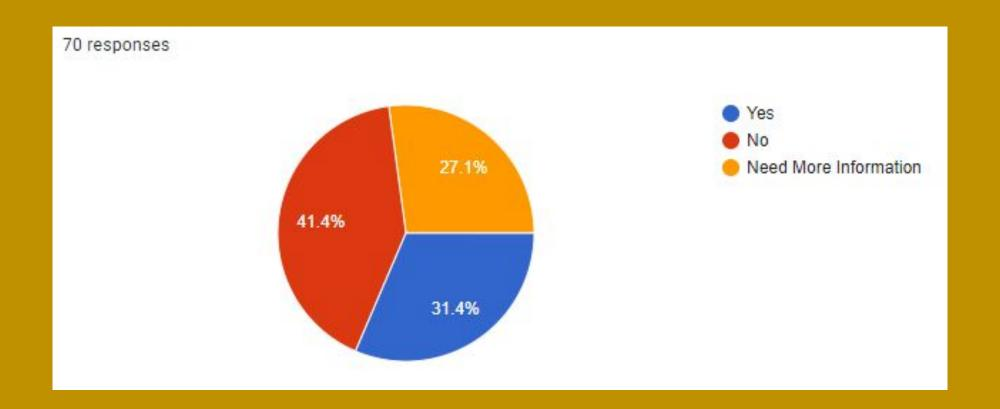
## Please select the top 5 services that you think should be provided through the Berryhill VI Indian Ed Program:



#### Other Program Suggestions

- Professional development is important too
- I have seen so much success with there being a in school hours Indian Education Study hall more students will use that and helps with grades then they will the before or after school it is a class and they are helped this would benefit the middle and igh school
- native language classes
- Family events for younger groups and teaching them young their culture
- Pull students more to work with them. Not to show movies. Last year was better than this year.
- After School Care
- Community involvement activities.

## Would you consider supporting your student and school by becoming a member of the Berryhill Title VI Indian Ed Parent Committee?



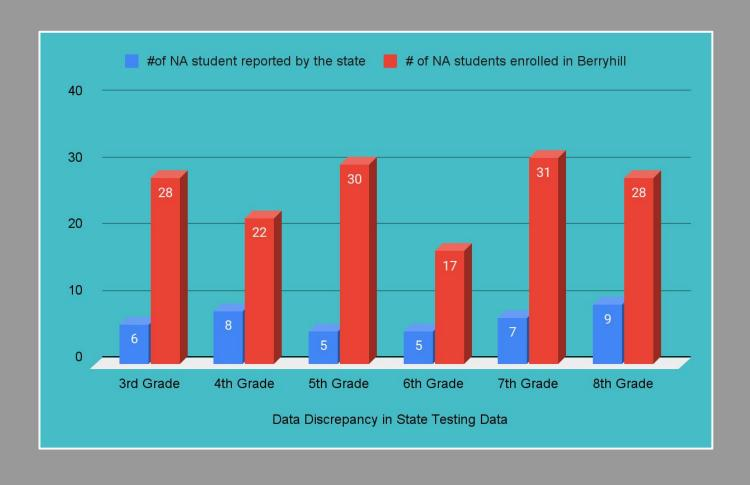
NOTE: The majority who said no, were due to time constraints and other obligations.

# Student Assessments, Academic Growth & Program Participation

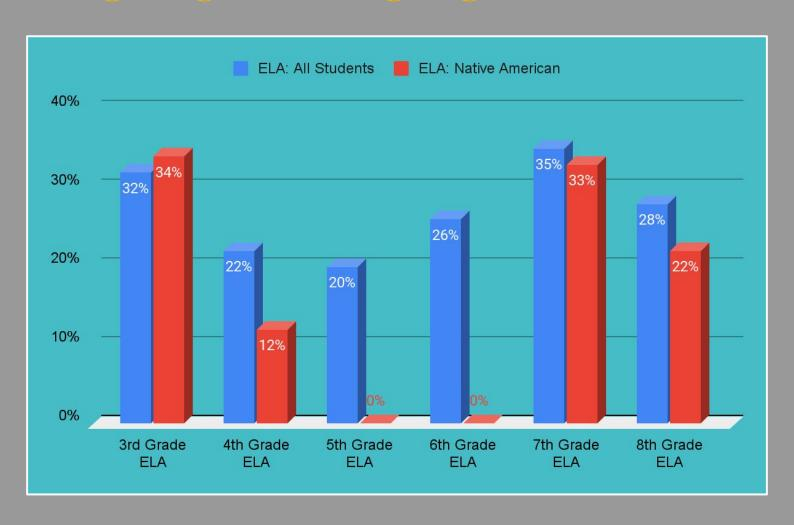
Native American Student Data collected from the 2023-2024 school year

#### Native American Assessment Data Discrepancies

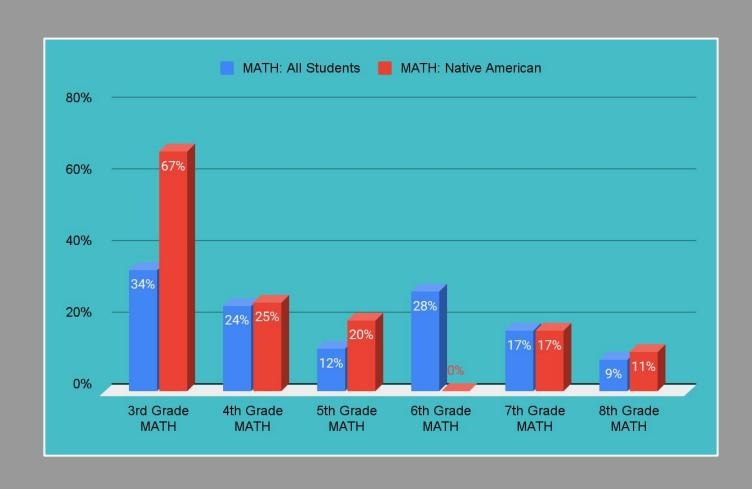
When disaggregating Natvie American Assessment Data, the State Department of Education utilizes the "ethnicity" marked on student enrollments to identify Native American student scores, instead of using the students who the district have coded as Indian Education eligible. The difference in these numbers is astounding and greatly impacts the validity of the comparison data we presented in the following slides.



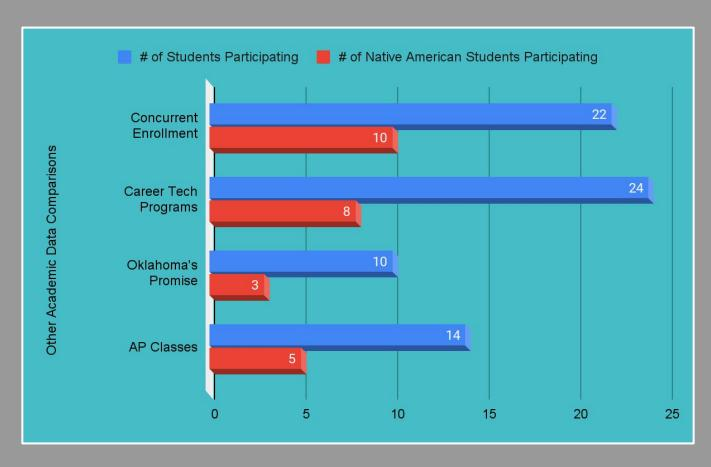
# Student Assessment Data Passing English Language Arts - Spring 2023



# Student Assessment Data Math - Spring 2023

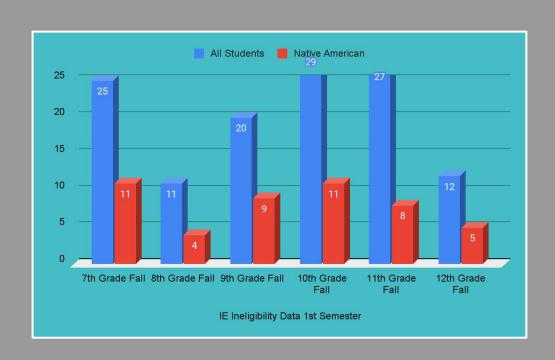


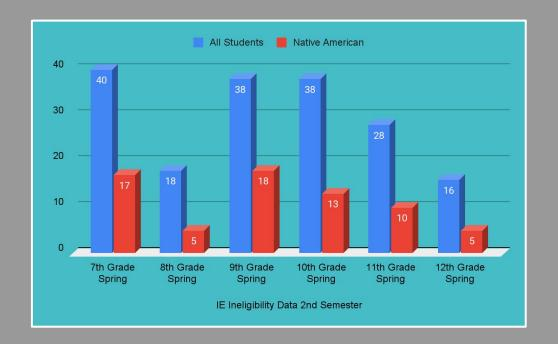
# Student Participation Data Other Academic Programs & Opportunities



## Academic Growth Data Secondary Ineligibility

# of students each semester



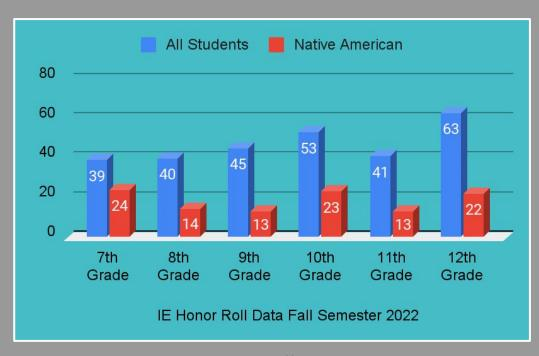


1st Semester, Fall 2022

2nd Semester, Spring 2023

#### Academic Growth Data Secondary Honor Roll

# of students Fall Semester last year & this year



Native American All Students 60 58 55 40 38 20 7th 8th 9th 10th 11th 12th Grade Grade Grade Grade Grade Grade IE Honor Roll Spring Semester 2023

1st Semester, Fall 2022

2nd Semester, Spring 2023

## Academic Growth Data Remediation Percentages

Tier 3 - below grade level Tier 2 - approaching or on grade level Tier 3 - at or above grade level

